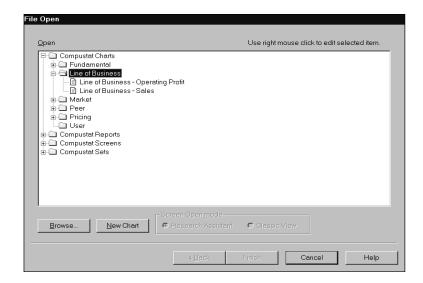
Charts in the Line of Business Folder

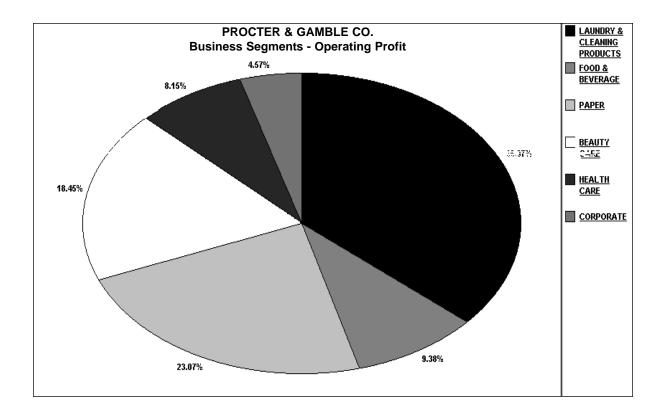
Chart NameChart MnemonicLine of Business - Operating ProfitSEG_OPERLine of Business - SalesSEG_SALE



Line of Business - Operating Profit (SEG_OPER)

Description

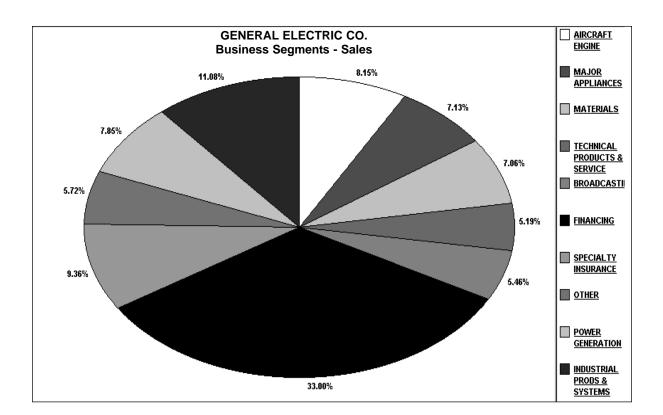
This chart displays the operating profit for all current segments of a company.



Line of Business - Sales (SEG_SALE)

Description

This chart display annual sales for all current segments of a company.



Notes